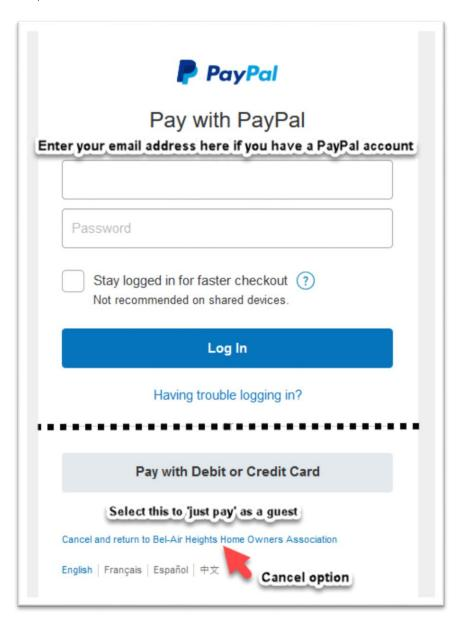
Preview of Bel-Air Heights HOA On-Line Dues Payment process using PayPal.

1. Click the Pay Now PayPal button



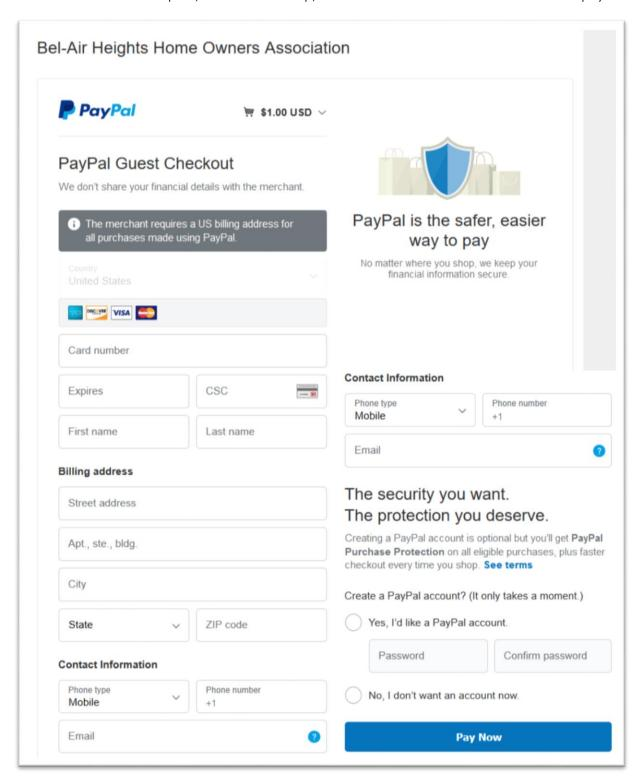


- 2. PayPal offers to use an existing PayPal account (top section) or to pay using a Credit card or Debit Card (bottom section). You can pay 'as a guest' (one time process) or opt to start a PayPal account.
- 3. If you want to cancel, click the 'Cancel' link at the bottom.



4. If you clicked the 'Pay with Debit or Credit Card', you are asked to provide card information, contact information, and whether you would want to open a PayPal account.

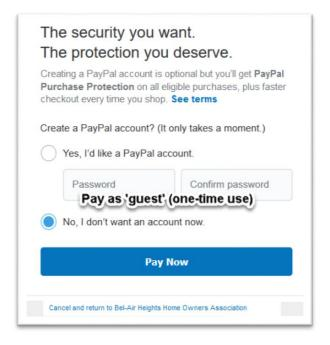
The dues amount to be paid, shown at the top, includes the convenience fee for on-line payment.

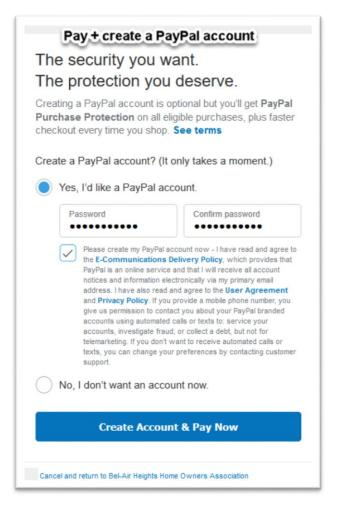


5. Select to pay in a one-time process as 'guest' (see left) and click the '**Pay Now**' button.

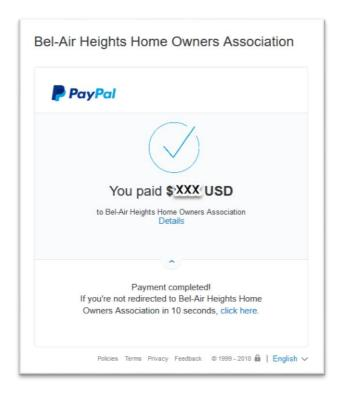
Or pay while creating a PalPal account (see right), by clicking 'Create Account & Pay Now'.

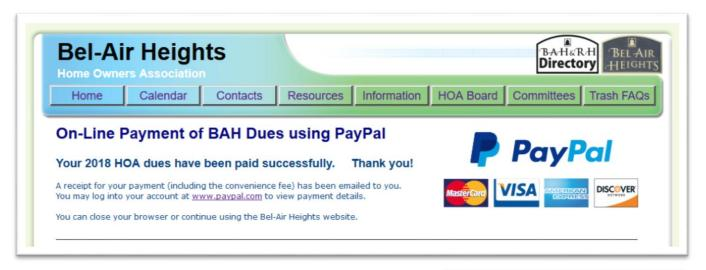
To abort the on-line payment process, click the 'Cancel' link shown at he bottom.



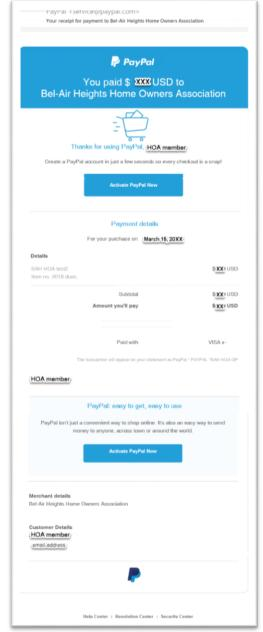


6. Your completion of the Payment process is shown.

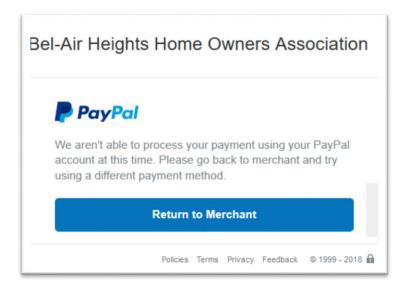




- 7. You are returned automatically (or manually by clicking) to the BAH website.
- 8. You will also receive a PayPal email, recording your payment.
- 9. Your Credit or Debit card statement will record your payment as 'PayPal *BAH HOA OP'



In case your PayPal process cannot be completed by PayPal, you will be informed.



In case you cancel or abort the PayPal payment process, you will be returned to the BAH website.

